

FAN CLUTCHES





1	ON/OFF FAN CLUTCH ON/OFF FAN CLUTCH	3
2	2-SPEED FAN CLUTCHES	6
3	FAN CLUTCH KITS PRE 2001 FAN CLUTCH REBUILD KITS	10
4	FAN BLADES HOW TO IDENTIFY YOUR FAN BLADE	12
5	REMANUFACTURED FAN CLUTCHES	14
6	HT550® / HT650® CONVERSIONS HT550® / HT650® CONVERSIONS	15
7	WARRANTY DID YOU KNOW	17



ON/OFFFAN CLUTCH



ON/OFF FAN CLUTCH



5,000 INCH-LBS. OF TORQUE

Enough to handle any fan

EASY INSTALLATION REDUCES

9 individual components into one component assembly. Less components equals less mistakes

EXCLUSIVE FAIL-SAFE FEATURE

Automatically engages fan clutch when it nears the end of its life, preventing on-road failures

EVERYTHING IN ONE KIT

No additional bearing kit required

PART NUMBERS

QABP N2014256 QABP N20142561

SAVE TIME AND MONEY WITH THE ULTIMATE FAN CLUTCH KIT



ON/OFF FAN CLUTCH

Long-lasting friction plus a two o-ring shaft combine for ultimate performance REPLACEMENT FOR K22, K26, K30 & K32

HIGHEST TORQUE RATING

Torque Rated for 30" Fans & Larger

EXCLUSIVE FAIL-SAFE FEATURE

Automatically engages fan clutch when it nears the end of its life, preventing on-road failures

FAN PILOT FLEXIBILITY

Our one fan clutch has both 2.56" & 5" fan pilots to cover more applications

SUPERIOR O-RING MATERIALS

Viton and Urethane O-rings help avoid air leaks

TWO 0-RINGS ARE BETTER THAN ONE!

Our extended shaft allows for the addition of a urethane o-ring for resilience to motion, and a Viton® o-ring to create a superior air barrier.

PART NUMBER

QABP N208801N

Viton O-Ring
Urethane O-Ring

DUAL SEAL PROTECTION





2

2 SPEED FAN CLUTCHES



2-SPEED FAN CLUTCHES

5,000 INCH-LBS. OF TORQUE

Enough to handle any fan

EASY INSTALLATION REDUCES

9 individual components into one component assembly. Less components equals less mistakes

EXCLUSIVE FAIL-SAFE FEATURE

Automatically engages fan clutch when it nears the end of its life, preventing on-road failures

EVERYTHING IN ONE KIT

No additional bearing kit required

KEEP YOUR CURRENT FAN

Includes 2.56" and 5" fan pilot

PART NUMBERS

QABP N2024256 QABP N20242561



THE ULTIMATE 2-SPEED FAN CLUTCH REBUILD KIT



WHY USE A 2-SPEED FAN CLUTCH INSTEAD OF AN ON/OFF FAN CLUTCH?

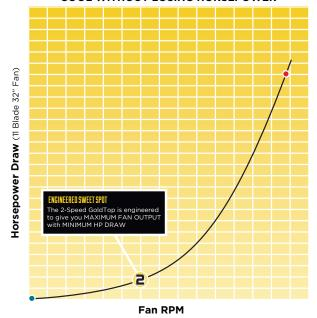
In vocational applications, where the fan clutch engagement time exceeds 10% of the engine run time, SWITCH TO a 2-Speed fan clutch to save horsepower and fuel.

In a 2-Speed fan clutch, when the fan clutch is disengaged, the fan still rotates at between 15% and 25% of the engine RPM, this fan rotation provides crucial airflow to the engine and draws virtually no horsepower.

FEATURES & BENEFITS OF CONVERTING TO A 2-SPEED FAN CLUTCH



COOL WITHOUT LOSING HORSEPOWER



- Fan speed when on/off fan clutch is OFF = 80RPM HP Draw = 0.02
- 2 Fan speed when 2-Speed fan clutch is OFF = 300RPM HP Draw = 0.14
- Fan speed when fan clutch is fully engaged = 1800RPM HP Draw = 65
 *Data based on engine speed of 1800 RPM.

HORSEPOWER SAVINGS

A fully engaged fan clutch absorbs a massive amount of horsepower. Fewer fan clutch engagements will recapture that lost power.

IMPROVED FUEL ECONOMY

It takes horsepower to drive a fan blade. As you recapture your lost horsepower, you improve fuel economy.

HORSEPOWER SAVED = FUEL MILEAGE EARNED

LONGER FAN CLUTCH LIFE

A fan clutch has in its life a given amount of engagements. When engaged 10% or less it should last 4-6 years. Increasing engage-ment cycles reduces life. Providing constant cooling means reducing engagement cycles and this will improve the life of the fan clutch, fan belts and belt tensioner.

LOWER UNDER-HOOD TEMPERATURES

Excessive heat causes stress on your engine and its components. The viscous engagement of the 2-Speed GoldTop provides continual air flow to the engine compartment.

DRIVER COMFORT

A fully engaged fan clutch makes a lot of noise. Fewer engagements will improve driver comfort, a key factor in driver retention.

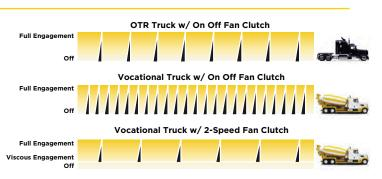
EASY INSTALLATION

Kit Masters has been making fan clutch rebuild kits userfriendly for years, and the 2-Speed GoldTop kit continues that tradition. With fewer individual components, installation is a breeze.



REDUCE THE FREQUENCY OF FAN CLUTCH ENGAGEMENTS

Provide constant air flow without robbing horsepower by utilizing approximately a 15-25% Viscous Engagement. The 2-Speed fan clutch delivers crucial CFM to the engine compartment, keeping a more consistent engine temperature with fewer full fan clutch engagements.



2-SPEED FAN CLUTCH REBUILD/CONVERSION KITS

- Rebuild your current 2-Speed fan clutch, or convert your on/off fan clutch to a 2-Speed.
 One kit does both!
- Fewer fan clutch engagements
- Better fuel mileage
- Highest torque rating
- Less time to install
- Interchangeable fan pilots
- Lower Cost
- 200,000 mile/2 year warranty
- · No need for separate bearing kit
- Higher quality internal components



VERSATILITY FOR BETTER COVERAGE

Fan pilot sizes vary. The 2-Speed GoldTop's innovative design allows you to transform the standard 2.56" pilot into a 5" pilot by simply installing a pilot adapter ring and six new fan studs (included). No need to replace your fan or buy a different 2-Speed kit.



2.56" Fan Pilot (standard)



Easily converted to 5" Fan Pilot



4

PRE-2001 FAN CLUTCH REBUILD KITS



FEATURES & BENEFITS:

- U.S. Components and U.S. Manufactured
- Two Bearing Hub vs. One Bearing Hub Design
- Higher Quality Bearings
- Angular Contact Bearing
- Higher Quality Lining
- Superior Fused Plate (Virgin Teflon vs. Lead)
- Superior O-Rings (Viton vs. NBR)

CROSS REFERENCE

OEM#	ALLIANCE#
994305	ABP N209500HP
994307	ABP N207500HP
994308	ABP N209500HP
994322	ABP N209500HP
994324	ABP N207500HP
994388	ABP N209500HP
994389	ABP N209500HP









FAN BLADES

FAN BLADES

HOW TO IDENTIFY YOUR FAN BLADE

If you cannot find a part number on your fan blade, simply gather the following information:

1. ROTATION

Place your fan engine side down on the floor/counter. Look at the blade that is in the 12 o'clock position. One side of the blade will be resting on the floor and one side will be raised.

- If the Right side is raised, your fan is Clockwise.
- If the Left side is raised, your fan is Counterclockwise.

2. NUMBER OF BLADES

Simply count the number of blades. Available options range from 6 to 11 blades.

3. PROJECTED WIDTH (PITCH)

Place your fan engine side down on the floor/counter. Measure the distance from the floor/counter to the highest point of an undamaged blade.

4. FAN PILOT

Measure the opening of the center fan plate using a caliper If the fan pilot is lemon shaped (see photo 4a) your pilot will always measure 2.56" You will need to specify the lemon shaped pilot when ordering. Choose one of the following:

> 2.05" 2.56"

These are the most common pilot sizes - other sizes available.


5. FAN DIAMETER

Measure the overall diameter of your fan at its widest point.

6. BACK TO BACK (DISH)

Place your fan engine side down on the counter/floor. Put a tape measure through the pilot hole and measure the distance from the floor/counter up to the bottom of the fan plate in the center.

Once you have gathered this information, contact your Alliance Truck Parts dealer to determine a part number.





REMANUFACTURED FAN CLUTCHES

Better than new quality at a fraction of the price!

2 Year/200,000 Kilometer Warranty



REMANUFACTURED FAN CLUTCHES AVAILABLE



HT550® / HT650® CONVERSIONS

6


FAN CLUTCH CONVERSIONS



HT550° / HT650° CONVERSIONS

Our conversion clutches are direct replacement /upgrades for Mack applications of the HT650®/HT550® fan clutches

2 Year/200,000 Kilometer Warranty



CROSS REFERENCE

OEM#	ALLIANCE#
981418	ABP N20 8011N
981419	ABP N20 8011N
981420	ABP N20 8011N
981442	ABP N20 8009N
981445	ABP N20 8010N
981446	ABP N20 8009N

OEM#	ALLIANCE#
991400	ABP N20 8011N
991402	ABP N20 8011N
991405	ABP N20 8011N
991419	ABP N20 8011N
991420	ABP N20 8011N
991428	ABP N20 8009N

OEM#	ALLIANCE#
991435	ABP N20 8009N
991439	ABP N20 8009N
991446	ABP N20 8011N
991450	ABP N20 8010N
991451	ABP N20 8009N
991454	ABP N20 8015N





WARRANTY



WARRANTY

Alliance Truck Parts are backed by a 1-year/unlimited-Kilometer standard warranty.

DID YOU KNOW

You can use alliance brand fan clutches to replace warranty fan clutches





- FIND YOUR NEAREST LOCATION AT ALLIANCETRUCKPARTS.COM.AU -









Mercedes-Benz is a registered trademark of Daimler AG, Stuttgart Germany. Fuso is a registered trademark of Mitsubishi Fuso Truck and Bus Corporation, Japan. Freightliner and Alliance Truck Parts are registered trademarks of Daimler Trucks North America LCC, a Daimler company, distributed by Daimler Truck and Bus Australia Pacific Pty Ltd. ABN 86 618 413 282. Specifications are subject to change without notice. Copyright © Daimler Truck and Bus Australia Pacific Pty Ltd. All rights reserved.